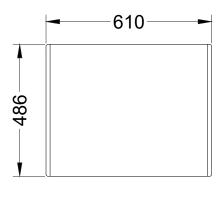
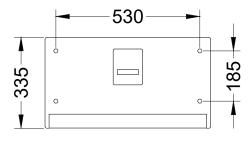
SUB 12i INSTALLATION SUBWOOFER

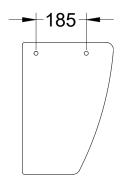
Subwoofer series takes advantage of tremendous experience in touring, installation and mobile markets. Cabinets are equipped with nexttransducers generation with reinforced moving system capable of withstanding tremendous pressure and excursion while keeping distortion in check.

Sub 12i is a dedicated compact mounted subwoofer for high-quality low-frequency reinforcement in fixed installaitons. Equipped with 12" long excursion woofer, it is capable of impressive power output with small overall system size.and visual footprint.









Main features:

Frequency Response (-10dB)	45 - 300 Hz
Max SPL ¹	130,5 dB
Sensitivity (1W/1m)	95 dB
LF Driver	12", 3" VC
Impedance	4 / 8 Ohm
Nominal power ²	450 W
Connectors	Barrier strip
Dimensions (W×H×D), mm	610x486x335 mm
Net weight, kg	29 kg
Shipping weight, kg	33 kg
Mounting	10x M10 mounting points VESA 200x200
Enclosure material	Plywood; wear-resistant paint
Grill	Steel grill, acoustically transparent foam
1	2012

¹ - peak value, calculated according to AES 2 - 2012

² - based on transducer power measured according to AES 2 - 2012